THE OFFICIAL COMPANION WORKBOOK WINTER 2023

Welcome to

TRE ORGANIZED TEACHER TRAINIC

Hosted by Kristen Donegan of



www.easyteachingtools.com/theorganizedteacher



Why did I create this training?

So many teachers, maybe you're one of them, accidentally let teaching absolutely consume them. Heck, I was one of them because I didn't know how to get everything done so I worked long hours...and still didn't get it all done!

This training shows teachers how to get a lot more done in a lot less time because the unrealistic demands put on you just aren't sustainable at the pace you're going!

Bottom line: I don't want you to burn out!

Table of Contents



Schedule.....pg. 2

Meet Kristen.....pg. 3

What to expect....pg. 4

Giveaways & Freebies ... pg. 5-7

Bonus Training....pg. 8-10

Free Training Guide/Notes.....pg. 11-21

EXPERIENCE

DECEMBER AND JANUARY

Sunday	Monday	Tuesday	Wednesday	Thursday	Friday	Saturday
24	25	26	27	28 Facebook group opens up & LIVE Giveaway at 9:00 am PST	29	30
31 BONUS: Declutter Your Paper Piles @12 PM PST	1	Training # 1 9:30 AM PST	Training # 2 4:00 PM PST	Training # 3 10:00 AM PST	5	6
7 Giveaway winners announced LIVE in Facebook group at 2pm PST	8 Facebook group closes					

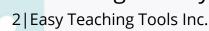
This handy-dandy calendar will give you a quick overview about this experience.

The FREE TRAINING is a LIVE event ONLY - there will be NO replays!! All 3 trainings are the same, check your email for your details of the day/time you signed up for!

There will be an additional BONUS training inside the Facebook group. That's the only place you can view it.

You can watch the **BONUS** training at your own pace but it will come down on January 8th!

All giveaways will take place in the Facebook group only!





I'M KRISTEN

I've been a K-2 teacher and Reading Specialist since 2005. I'm a momma to two and classroom efficiency expert!



Since 2010, I've been helping teachers just like you implement classroom hacks to save time, get organized, and discover that magical thing called work/life balance.

I present at professional development events around the country, snagged myself a spot in Gerry Brooks' book, and help thousands of teachers through my blog, The "Real Teacher Talk" podcast, and a handy batch of classroom organization resources.

I've worked with thousands of teachers all over the world to discover the secret to making their lives both in and out of the classroom a little easier with my business Easy Teaching Tools, my program Easy Organization Tools, and The Organized Teacher Club.

WHAT TO EXPECT

HERE'S WHAT YOU CAN EXPECT...

CHECK YOUR E MAIL

I'll be sending you **emails** to remind you of the upcoming **FREE TRAINING** as well as info for the **BONUS videos** so make sure you are using your *personal email* since school districts love to send my stuff to spam!

Just go to my last email and click on "Update your Profile" to add your personal email address!





CUSTOMERSUPPORT@EASYTEACHINGTOOLS.COM

2 AVOID FOMO AND GET REMINDERS

I'd hate for your teacher friends to gain access to the videos before you.

Check your email titled:
The Organized Teacher
Details (OPEN NOW) to get
a reminder message!

JOIN OUR FACEBOOK GROUP

Join our exclusive Facebook group for elementary educators by <u>clicking</u>
here. We're giving away hundreds of dollars in cash and prizes!

INVITE A CO-WORKER

Share THIS link
www.easyteachingtools.com/theorganizedteacher

& go through this experience together!

GIVEAWAYSP

Heck yes!!


TpT & Amazon Giftcards



Organization Supplies



Best-Selling Book



Make sure you are in the Facebook group to enter to win the giveaways!

Cash Prizes!



FREEBIES? COUNT ME IN

Join me LIVE for the training on January 2nd, 3rd, or 4th AND receive access to these **EXCLUSIVE** bonuses (for attending & staying until the end!!) We will not email these out!



Editable Grading Lists
*Digital Option too!



One Hour PD Certificate

DOTHESE BEFORE THE TRAINING

1) Search for this email: (The Organized Teacher)
Details: OPEN NOW & Save (**)

2) Click on the "Add to Calendar" button in your email to add the training to your digital calendar. Our emails will get lost and this a way to get a reminder and ensure you show up!

3) Join the Facebook group!





DECLUTTER THAT



DECEMBER 31ST IN THE FACEBOOK GROUP

When we're short on time, we become **shovers and stackers.** Next thing you know, you've got piles full of stuff, right?

Step 1: We are going to sort!

<u>Step 2:</u> Get clear on your
beliefs about stuff. Your
are one reason why
stuff continues to pile up!
Begin the Organized
Teacher Club Purge
Method.

What areas do you want to tackle? *Circle the area you will start on <u>today</u>.

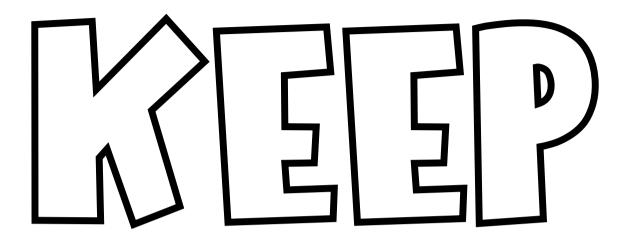
(Fill in the blanks)

The biggest reason for		
classroom clutter is		
simply not having a		
<u> </u>		
for all of your stuff.		

Biggest Takeaway



Hey teacher! Print this page and use as you sort through your piles.



 1
 0
 5



Hey teacher! Laminate this page and choose the message you want to place on your classroom door.

Hey there! I'd love to chat but I'm currently working on a project.

Send me an email or try coming back later!

Thanks,

Hey there! I've got no self-control when it comes to chatting so I'm locking myself in here until my work is done!

Thanks,

10 | Easy Teaching Tools Inc.

The Training: LIVE ONLY on January 2nd, 3rd, or 4th!!

STEP ESE THE FRAMEWORK



What part of the framework is missing from your life?

Organized teachers are doing these **4 pillars** in order to be the very best teacher they can be without sacrificing their nights and weekends.

0		
2		
4		





What's important?

What boundaries get to be created?

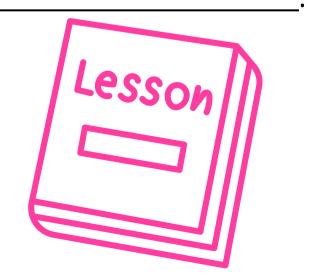


SIMPLE TIPS FROM THE ORGANIZED TEACHER FRAMEWORK TO USE RIGHT NOW

How would you like to lesson plan faster?

So many teachers tell me that lesson planning takes so long because they're constantly distracted.

One of the biggest mistakes teachers make when lesson planning is



14|Easy Teaching Tools Inc.

(Fill in the blanks)

A good, efficie	nt teacher
has a	in
place to make	the best use
of their	while
still	_it.

When do you get distracted?

_1.	

System 1: Time Timer

(Fill in the blanks)



It's a	reminder to me o	of how much
	I've got left so I'm not	time.

HOW WILL YOU SET YOURS UP?



5 things you can do to avoid distractions so you can be intentional with your time

1.			
2			

- 3.
- 4.
- <u>5.</u>

System 2: Move away from your _____



If you plan online, these 3 Chrome extensions are a MUST to *increase productivity*:




If you lack a little self-control like myself, try one of these out!

1.			
2.			
3.			

System 3: Get your Scope and Sequence Template when you stay to the end of the training!

System 4: Keep all materials together









HOW WILL YOU USE THESE LISTS?
(DON'T FORGET TO STAY TO THE VERY END TO GET THESE!!!)



How will this system save you time with grading?



Efficient Grading Tips to Try:

#3 ACCOUNTABILITY

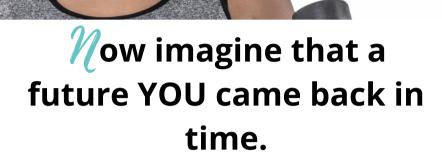


WHO IS YOUR PERSON?	

#4 BEST TEACHING PRACTICES



What topic do you wish your school would offer PD on that would make a measurable difference for you as a teacher?



AND this future you is frickin' pumped because they are doing everything that an Organized Teacher does. They tell you, "You did it!"

You are prepared, effective, and consistently shutting off from work at 3 to go live your life!





THIS CAN BE YOU IN JUST A SHORT TIME!



I want to take you on a ride into your future...

Now imagine that a future YOU came back in time. AND this future you is frickin' pumped because they are doing everything **that an Organized Teacher does.** They tell you, "You did it!" You are prepared, effective, and consistently shutting off from work at 3 to go live your awesome life!

You've got a great group of **like-minded teacher friends** to reach out to when you need it so you don't feel alone. Plus, those friends hold you accountable to stick to your boundaries so you're no longer working late or bringing work home.

3 months from now...

Let's move forward three months from now, You're implementing a system and it's actually working, getting you more time to enjoy teaching and even better, more time to get home well before it's dark to eat a home-cooked meal with your family.

The best part, once the kids to go bed, you can actually sit and watch your favorite show without any grading to do or emails to check.

Notice how that feels to see what you've always wanted for your life.





BEGIN TO REALLY IMAGINE YOU ALREADY HAVE IT.

ALREADY HAVE II.	
This new YOU is possible. It's yours.	
Step into it, now.	
Who are you?	
Who are you being?	
What actions are you taking?	
What actions are	
you NOT taking?	
How do you feel?	